# Diesel generator set QSK23 series engine



> Specification sheet 545 kW - 800 kW 60Hz 500 kW - 720 kW 50 Hz

Our energy working for you.™



# **Description**

Cummins Power Generation commercial generator sets are fully integrated power generation systems providing optimum performance, reliability and versatility for stationary standby and prime power applications.



This generator set is designed in facilities certified to ISO9001 and manufactured in facilities certified to ISO9001 or ISO9002.



The Prototype Test Support (PTS) program verifies the performance integrity of the generator set design. Cummins Power Generation products bearing the PTS symbol meet the prototype test requirements of NFPA 110 for Level 1 systems.



All low voltage models are CSA certified to product class 4215-01.



The generator set is available Listed to UL 2200, Stationary Engine Generator Assemblies. The PowerCommand control is Listed to UL 508 - Category NITW7 for U.S. and Canadian usage. Circuit breaker assemblies are UL 489 Listed for 100% continuous operation and also UL 869A Listed Service Equipment.

# **Features**

**Cummins® heavy-duty engine** - Rugged 4-cycle, industrial diesel delivers reliable power, low emissions and fast response to load changes.

**Alternator** - Several alternator sizes offer selectable motor starting capability with low reactance 2/3 pitch windings, low waveform distortion with non-linear loads and fault clearing short-circuit capability.

**Permanent magnet generator (PMG)** - Offers enhanced motor starting and fault clearing short-circuit capability.

**Control system** - The PowerCommand<sup>®</sup> electronic control is standard equipment and provides total genset system integration including automatic remote starting/stopping, precise frequency and voltage regulation, alarm and status message display, AmpSentry<sup>™</sup> protection, output metering, auto-shutdown at fault detection and NFPA 110 Level 1 compliance.

**Cooling system** - Standard integral set-mounted radiator system, designed and tested for rated ambient temperatures, simplifies facility design requirements for rejected heat.

**Enclosures** - Optional weather protective and sound attenuated enclosures are available.

**NFPA** - The genset accepts full rated load in a single step in accordance with NFPA 110 for Level 1 systems.

**Warranty and service** - Backed by a comprehensive warranty and worldwide distributor network.

|       | Standby rating    |                   | Prime rating      |                   | Continuous rating |                   | Data sheets |        |
|-------|-------------------|-------------------|-------------------|-------------------|-------------------|-------------------|-------------|--------|
| Model | 60 Hz<br>kW (kVA) | 50 Hz<br>kW (kVA) | 60 Hz<br>kW (kVA) | 50 Hz<br>kW (kVA) | 60 Hz<br>kW (kVA) | 50 Hz<br>kW (kVA) | 60 Hz       | 50 Hz  |
| DQCA  | 600 (750)         | 545 (681)         | 545 (681)         | 500 (625)         |                   |                   | D-3316      | D-3319 |
| DQCB  | 750 (938)         | 660 (825)         | 680 (850)         | 600 (750)         |                   |                   | D-3317      | D-3320 |
| DQCC  | 800 (1000)        | 720 (900)         | 725 (906)         | 656 (820)         |                   |                   | D-3318      | D-3321 |

# **Generator set specifications**

| Governor regulation class                | ISO8528 Part 1 Class G3                           |
|--|---|
| Voltage regulation, no load to full load | ± 0.5%  |
| Random voltage variation                 | ± 0.5%  |
| Frequency regulation                     | Isochronous                                       |
| Random frequency variation               | ± 0.25%   |
| Radio frequency emissions compliance     | IEC 801.2 through IEC 801.5; MIL STD 461C, Part 9 |

# **Engine specifications**

| Design                      | 4 cycle, in line, turbocharged and aftercooled                             |  |  |  |
|-----------------------------|--|--|--|--|
| Bore                        | 169.9 mm (6.69 in)   |  |  |  |
| Stroke                      | 169.9 mm (6.69 in)   |  |  |  |
| Displacement                | 23.15 litres (1413 in³)  |  |  |  |
| Cylinder block              | Cast iron, 6 cylinder  |  |  |  |
| Battery capacity            | 1400 amps minimum at ambient temperature of 0 °C to 10 °C (32 °F to 50 °F) |  |  |  |
| Battery charging alternator | 35 amps  |  |  |  |
| Starting voltage            | 24 volt, negative ground   |  |  |  |
| Fuel system                 | Direct injection: number 2 diesel fuel                                     |  |  |  |
| Fuel filter                 | Spin-on fuel filters with water separator                                  |  |  |  |
| Air cleaner type            | Dry replaceable element with restriction indicator                         |  |  |  |
| Lube oil filter type(s)     | Fleetguard dual venturi spin-on, combination full flow and bypass filters  |  |  |  |
| Standard cooling system     | High ambient radiator  |  |  |  |

# **Alternator specifications**

| Design                                | Brushless, 4 pole, revolving field                             |
|---------------------------------------|--|
| Stator                                | 2/3 pitch  |
| Rotor                                 | Single bearing, flexible disc                                  |
| Insulation system                     | Class H  |
| Standard temperature rise             | 125 °C standby   |
| Exciter type                          | PMG (permanent magnet generator)                               |
| Phase rotation                        | A (U), B (V), C (W)  |
| Alternator cooling                    | Direct drive centrifugal blower fan                            |
| AC waveform total harmonic distortion | < 5% no load to full linear load, < 3% for any single harmonic |
| Telephone influence factor (TIF)      | < 50 per NEMA MG1-22.43  |
| Telephone harmonic factor (THF)       | < 3  |

# **Available voltages**

| 60 Hz line-neutral/line-line |           |                           |           | 50 Hz line-neutral/line-line |                           |           |           |  |
|------------------------------|-----------|---------------------------|-----------|------------------------------|---------------------------|-----------|-----------|--|
| • 110/190                    | • 127/220 | • 230/380                 | • 277/480 | • 110/190                    | • 120/208                 | • 220/380 | • 240/416 |  |
| • 115/200                    | • 139/240 | • 240/416                 | • 347/600 | • 115/200                    | <ul><li>127/220</li></ul> | • 230/400 | • 255/440 |  |
| <ul><li>120/208</li></ul>    | • 220/380 | <ul><li>255/440</li></ul> |           |                              |                           |           |           |  |

<sup>\*</sup> Note: Consult factory for other voltages.

# **Generator set options and accessories**

# ☐ 208/240/480 V coolant heater ☐ Run relay package for ambient above 4.5 °C **Alternator** (40 °F)

☐ Fuel/water separator

☐ Heavy duty air cleaner

**Control panel** ☐ 120/240 V, 100 W control anti-condensation space

heater ☐ Paralleling configurations ☐ Remote fault signal package

- ☐ 80 °C rise alternator ☐ 105 °C rise alternator
- ☐ 125 °C rise alternator
- □ 120/240 V, anti-condensation heater
- ☐ Temperature sensor alternator bearing RTD

# **Exhaust system**

- ☐ Industrial grade exhaust silencer
- ☐ Residential grade exhaust silencer
- ☐ Critical grade exhaust silencer

## **Cooling system**

☐ Radiator, 50 °C ambient

#### Generator set

- ☐ AC entrance box
- □ Batteries

- ☐ Battery rack w/hold-down floor standing
- Circuit breaker set mounted
- ☐ Disconnect switch set mounted
- ☐ PowerCommand Network ☐ Remote annunciator panel
- ☐ Spring isolators
- ☐ 2 year warranty □ 5 year warranty
- ☐ 10 year major components
- \* Note: Some options may not be available on all models consult factory for availability.

#### Our energy working for you.™

# www.cumminspower.com





# **Control system**

#### **Operator panel features**

**Analog AC metering panel** - Provides color-coded display of generator set output voltage, current, frequency, power factor and kW. All phases of voltage and current are simultaneously displayed. Easy to see output status from a distance.

**Graphical data display** - Allows operator to view all engine and alternator data; perform operator adjustments for speed, voltage and time delays; view fault history; and set up and adjust the generator set (set up requires password access). A portion of the display is allocated to display system status including alarm and shutdown conditions. Display is controlled by sealed membrane switches. Up to 9 lines of data can be displayed with approximately 26 characters per line.

**LED status lamps** - The status lamps indicate remote start command (green), not in auto (red-flashing), warning (amber) and shutdown (red).

**Mode selector switch** - Off/manual/auto and run/stop switches allow remote automatic starting or manual starting from the operator panel. Panel includes an LED lamp to indicate manual mode operation.

**Exerciser switch** - Automated exercise function in the control allows an operator to initiate an exercise period and have it automatically completed by the control.

**Fault reset switch** - Allows the operator to reset the control after a warning or shutdown condition. LED lamp with switch indicates that a fault is present on the system.

**Panel lamps and switch** - Operator panel can be illuminated by a series of high-intensity LED lamps controlled by a membrane switch on the panel. Panel lamps include a time delay to automatically switch off after a preset time period.

**Emergency stop switch** - Provides positive and immediate shutdown of the generator set on operation.

**Construction** - Operator panel is a sealed design with membrane switches for most functions. Mechanical switches are oil-tight design. Plug interfaces are provided to the generator set control system. Display panel labeling is configurable for language.

#### Standard control functions


- Integrated Isochronous governing and fuel control system.
- Integrated 3-phase sensing voltage regulation system with automatic single and three phase fault regulation.
- Integrated AC protective functions include over/under voltage, short-circuit, overcurrent (warning and shutdown) and overload.
- Integrated engine management system including configurable cycle-cranking functions and configurable start sequence.
- Comprehensive warning and shutdown protection including customer configurable warning and shutdown conditions.
- Comprehensive data displays including 3-phase AC voltage, current, power factor, kW and kVA; engine oil pressure, coolant temperature, DC volts and other service functions; operating history (load and fault conditions) and system setup information.

#### **Options**

- □ Integrated digital paralleling controls.
- ☐ LonWorks® or Modbus® network interface.
- □ Control anti-condensation heater.
- ☐ Key-type mode select switch.
- ☐ Relay outputs for genset running, common warning and common shutdown.
- ☐ Exhaust temperature alarm.
- ☐ Alternator temperature alarm(s).
- □ Centinel<sup>™</sup> lube oil burn system.
- □ Power transfer control function to allow generator set to control remote power circuit breakers for open, fast closed or soft (ramping) power transfer from a utility source to the genset (2 minute maximum fail-todisconnect timer).









# **Ratings definitions**

# **Emergency standby power (ESP):**

Applicable for supplying power to varying electrical load for the duration of power interruption of a reliable utility source. Emergency Standby Power (ESP) is in accordance with ISO 8528. Fuel Stop power in accordance with ISO 3046, AS 2789, DIN 6271 and BS 5514.

# Limited-time running power (LTP):

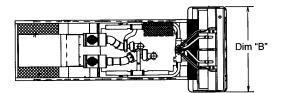
Applicable for supplying power to a constant electrical load for limited hours. Limited Time Running Power (LTP) is in accordance with ISO 8528.

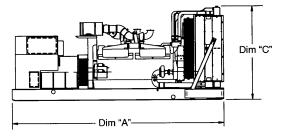
## Prime power (PRP):

Applicable for supplying power to varying electrical load for unlimited hours. Prime Power (PRP) is in accordance with ISO 8528. Ten percent overload capability is available in accordance with ISO 3046, AS 2789, DIN 6271 and BS 5514.

## Base load (continuous) power (COP):

Applicable for supplying power continuously to a constant electrical load for unlimited hours. Continuous Power (COP) in accordance with ISO 8528, ISO 3046, AS 2789, DIN 6271 and BS 5514.





This outline drawing is for reference only. See respective model data sheet for specific model outline drawing number.

#### Do not use for installation design

|       | Dim "A"      | Dim "B"   | Dim "C"       | Set Weight*  | Set Weight*  |
|-------|--------------|-----------|---------------|--------------|--------------|
| Model | mm (in.)     | mm (in.)  | mm (in.)      | dry kg (lbs) | wet kg (lbs) |
| DQCA  | 4394.5 (173) | 1715 (68) | 2060.1 (81.1) | 6377 (14061) | 6518 (14372) |
| DQCB  | 4394.5 (173) | 1715 (68) | 2060.1 (81.1) | 6377 (14061) | 6518 (14372) |
| DQCC  | 4394.5 (173) | 1715 (68) | 2060.1 (81.1) | 6377 (14061) | 6518 (14372) |

<sup>\*</sup> Note: Weights represent a set with standard features. See outline drawings for weights of other configurations.

#### **Cummins Power Generation**

1400 73<sup>rd</sup> Avenue N.E. Minneapolis, MN 55432 USA Telephone: 763 574 5000 Fax: 763 574 5298

#### Our energy working for you.™

#### www.cumminspower.com

